HEAT RECOVERY SYSTEM

Awenta PRO







TECHNICAL CATALOGUEZephyr and Euros recuperators
Awenta PRO system accessories

Awenta PRO

Dear Customers,

In order to meet the needs related to health and a high quality of air at your homes, and care for the natural environment, we present the catalogue of AWENTA PRO series products.

On the basis of its 30 years of experience in the ventilation industry, AWENTA has started a new chapter of its activity.

In our Research and Development Centre, we have developed a complex AWENTA PRO heat recovery system for buildings, based on our design solutions.

The system includes the Zephyr and Euros series air handling units with capacities of over 400 m³/h and 600 m³/h - manufactured using the components from global manufacturers, such as: Knauf Industries, Recair, Ziehl-Abegg and EBM Papst.

The recuperator range is constantly being developed, and AWENTA plans to systematically introduce new models to the market.

These units are complemented by proprietary solutions for air distribution elements such as plenum and distribution boxes and air valves.

AWENTA PRO recuperators are characterised by high quality and reliability, quiet operation, long service life, low weight, and easy installation and operation. These are important features that make it much easier at the investment stage and during the subsequent operation of the air handling unit.

Air distribution elements such as distribution boxes, plenum boxes, circular ducts and air valves are made in AWENTA's production plant in Stojadła near Warsaw, which allows the company to ensure their constant availability. Applying advanced quality control procedures and using its equipment resources, Awenta provides modern and durable products and comprehensive solutions for investors based on a full sales proposal.

AWENTA PRO solutions make it possible to increase air quality and living comfort in homes and generate significant savings in heating costs in an environmentally friendly manner.

We invite you to familiarise yourself with the Awenta PRO product catalogue.






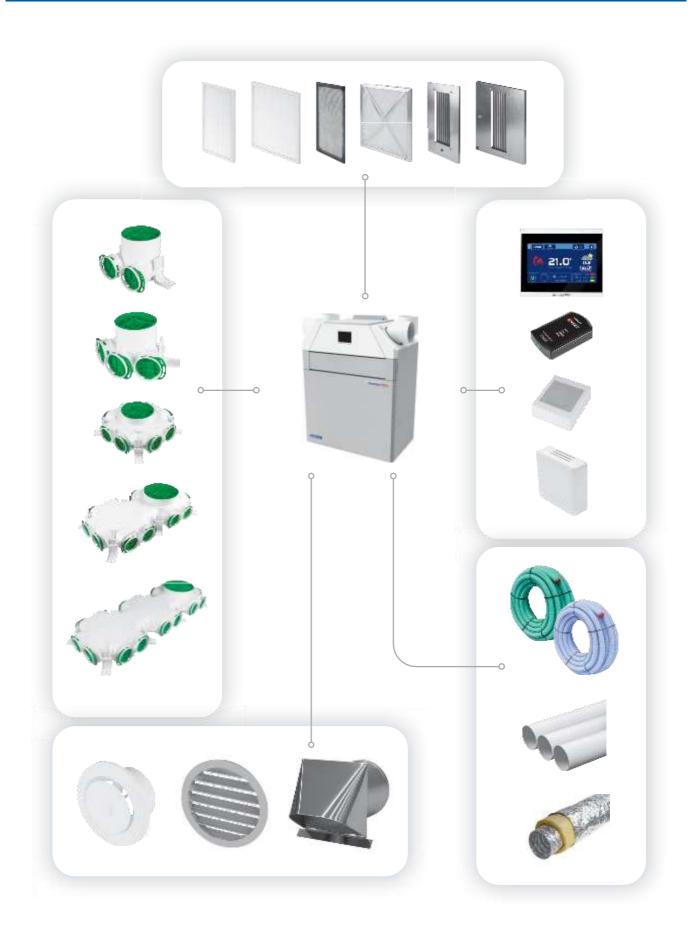




Table of Contents – Product Catalogue 2021

System	2
Euros 415 air handling unit - VER415	3
Zephyr 405 air handling unit - VZH405	4
Zephyr 605 air handling unit - VZH605	5
VM5ZH, VF7ZH, VM5ER415, VF7ER415 air filters	6
VFWZH, VFWER415 pre-filter	6
VGRZH, VGER, VGER415 preheat coil	7
Internet module VLAN	7
VACS-1 air quality sensor	8
VSHC CO ₂ concentration and humidity sensor	8
VSHW humidity sensor	8
VCB160-8, VCB200-8 distribution box	9
VCB160-12, VCB200-12 distribution box	10
VCB200-16 distribution box	11
VCB160/200-8 straight-through distribution box	12
VCB160/200-12 straight-through distribution box	13
VCB160/200-16 straight-through distribution box	14
VPB125-2 plenum box	15
VPB125-3 plenum box	16
VPC125-2 ceiling plenum box - horizontal	17
VPE125-2 ceiling plenum box - vertical	18
VAN supply air valves	19
VAW exhaust air valves	20
VKR aluminium exhaust/intake vent	21
VOK stainless steel intake/exhaust vent	22
VFG75 / VFB75 ventilation duct	23
Circular duct Ø125 for the KO125 plenum box	24
Flexible duct with thermal insulation - KEI160, KEI200	24
VM75 coupling	25
VZ75-5 end caps	25
VU75-5 gaskets	25
VTM mounting tape, perforated	25
VTA aluminium sealing tape	25
VTZ reinforced sealing tape	25
Tape for the VZO band clamp + clamps for the VZT tape	25

Diagram of the Awenta Pro heat recovery system











Euros 415 air handling unit – VER415

VER415L	EUROS 415 air handling unit, left version (standard)	VER415LCF	EUROS 415 air handling unit, left version (standard) + CF module
VER415P	EUROS 415 air handling unit, right version	VER415PCF	EUROS 415 air handling unit, right version + CF module

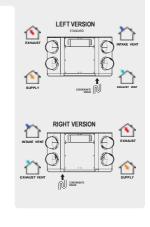
RECUPERATOR FEATURES

- · Mounting position wall and floor standing
- · 360° rotating connection joints
- Counterflow heat exchanger with the efficiency of up to 95%
- · Energy-efficient fans with the Ziehl-Abegg EC motors
- · Automatic bypass, 100% bypass, isolated
- Modulating preheat coil with variable operating parameters (optional)
- Excellent insulation thanks to the use of the EPP (expanded polypropylene) housing
- Leak tight structure preventing the penetration of odours and pollutants from the exhaust air into the supply air
- · Mobile application for smartphones Android, iOS
- Possible remote control (iNext module required)
- Automatic flow control system (constant flow)
 in CF versions.
- Equipped with two filters M5/ISO ePM10 as a standard
- Possibility of using fine filters F7/ISO ePM1 with higher filtration class
- · Possibility of using reusable pre-filter.
- · Possible interoperation with the VACS-1 air quality sensor
- Possible interoperation with carbon dioxide and humidity sensor
- · Option of cleaning heat exchanger
- · Long service life

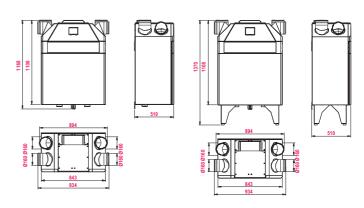


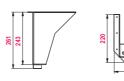
Supply voltage	230 V AC / 50 Hz
Max. power consumption (without preheat coil)	280 W
Preheat coil power (option)	2000 W
IP protection class	IP23
Capacity (at 100 Pa)	430 m³/h
Noise level	44.3 dB(A)
Type of heat exchanger	Recair cross-counter-flow
	heat exchanger
Max. heat recovery efficiency	up to 95%
Heat exchanger material	Polystyrene
Housing material	EPP + powder coated steel
Filters – intake vent	M5 (optional - F7)
Filters – exhaust	M5
Diameter of air connector	160 mm / torsional
Diameter of condensate drain connector	25/32 mm
Weight	46 kg
Controller type	AERO 4 + NANO COLOR
Bypass	Automatic 100%
Fans	2x radial fan with EC motor
Internet module (option)	iNEXT





DIMENSIONS









CAPACITY

Capacity [I/s] 0 10 20 30 40 50 60 70 80 90 100 110 120 130 600 550 Static pressure [Pa] 500 450 400 350 300 1009 250 200 150 70% 100 50' 50 150 200 250 300 350 Capacity [m3/h]

A





Zephyr 405 air handling unit – VZH405

RECUPERATOR FEATURES

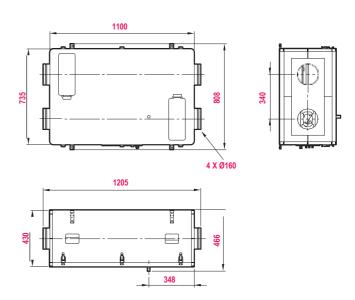
- · Mounting position ceiling (suspended)
- Counterflow heat exchanger with the efficiency of up to 95%
- · Energy-efficient fans with the Ziehl-Abegg EC motors
- Automatic bypass, 100% bypass
- Modulating preheat coil with variable operating parameters (optional)
- Excellent insulation thanks to the use of the EPP (expanded polypropylene) housing
- Leak tight structure preventing the penetration of odours and pollutants from the exhaust air into the supply air
- Possible remote control (iNext module required)
- Equipped with two filters M5/ISO ePM10 as a standard
- Possibility of using fine filters F7/ISO ePM1 with higher filtration class
- · Possibility of using pre-filter.
- Possible interoperation with the VACS-1 air quality sensor
- Possible interoperation with carbon dioxide and humidity sensor.
- Option of cleaning heat exchanger
- · Long service life

TECHNICAL INFORMATION

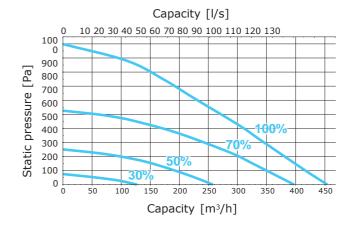
Supply voltage	230 V AC / 50 Hz
Max. power consumption (without preheat coil)	330 W
Preheat coil power (option)	2000 W
IP protection class	IP24
Capacity (at 100 Pa)	417 m ³ /h
Noise level	51.8 dB(A)
Type of heat exchanger	Recair cross-counter-flow heat exchanger
Max. heat recovery efficiency	up to 95%
Heat exchanger material	Polystyrene
Housing material	EPP + powder coated steel
Filter – intake vent	M5 (optional - F7)
Filter – exhaust	M5
Diameter of air connector	160 mm
Weight	35 kg
Controller type	AERO 3 + NANO COLOR
Bypass	Automatic 100%
Fans	2x radial fan with EC motor
Internet module (option)	iNEXT



DIMENSIONS



CAPACITY









Zephyr 605 air handling unit – VZH605

RECUPERATOR FEATURES

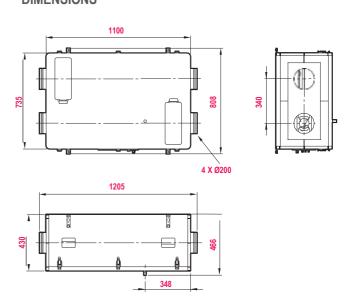
- · Mounting position ceiling (suspended)
- Counterflow heat exchanger with the efficiency of up to 95%
- · Energy-efficient fans with the EBM-Papst EC motors
- · Automatic bypass, 100% bypass
- Modulating preheat coil with variable operating parameters (optional)
- Excellent insulation thanks to the use of the EPP (expanded polypropylene) housing
- Leak tight structure preventing the penetration of odours and pollutants from the exhaust air into the supply air
- Possible remote control (iNext module required)
- · Equipped with two filters M5/ISO ePM10 as a standard
- Possibility of using fine filters F7/ISO ePM1 with higher filtration class
- · Possibility of using pre-filter.
- Possible interoperation with the VACS-1 air quality sensor
- Possible interoperation with carbon dioxide and humidity sensor.
- · Option of cleaning heat exchanger
- · Long service life

TECHNICAL INFORMATION

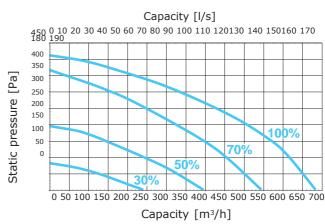
Supply voltage	230 V AC / 50 Hz
Max. power consumption (without preheat coil)	405 W
Preheat coil power (option)	2000 W
IP protection class	IP24
Capacity (at 100 Pa)	616 m³/h
Noise level	40.1 dB(A)
Type of heat exchanger	Recair cross-counter-flow heat exchanger
Max. heat recovery efficiency	up to 95%
Heat exchanger material	Polystyrene
Housing material	EPP + powder coated steel
Filter – intake vent	M5 (optional - F7)
Filter – exhaust	M5
Diameter of air connector	198 mm
Diameter of condensate drain connector	16 mm
Weight	35 kg
Controller type	AERO 3 + NANO COLOR
Bypass	Automatic 100%
Fans	2x radial fan with EC motor
Internet module (option)	iNEXT



DIMENSIONS



CAPACITY



VM5ZH, VF7ZH, VM5ER415, VF7ER415 air filter

The AWENTA PRO air handling units are equipped as standard with high-quality M5 class air filters (ISO 16890 standard) capable of removing particles with sizes from 2.5 to 10 μ m (microns), e.g.: particulates and fine dust (the thickness of human hair is from 40 to 120 μ m).

For air drawn in from the outside, an F7 class filter, which removes the smallest particles from 0.3 to 1 μm , e.g.: viruses, cigarette smoke, bacteria, fungi and their spores, can be installed. Dirty filters reduce air flow, increase resistance in the system and electricity consumption. In practice, this means that the efficiency of the system will be lower, as the amount of air exchanged will be lower than desired, with a consequent negative impact on well-being. Therefore, it is important to replace them regularly.



FILTER COMPATIBILITY

Filter model	Intended use	
VM5ZH	ZEPHYR 405 / ZEPHYR 605	
VF7ZH	ZEPHYR 405 / ZEPHYR 605	
VM5ER415	— EUROS 415	
VF7ER415		

Filter M5 (ePM10 2.5-10 µm)

Filter class: M5, tested according to ISO 16890

Fire protection: DIN 53438-3 (F1)

Maximum relative humidity: 100%

Temperature resistance: max. 80°C

Filter materials: Glass-fibre paper

Frame: cardboard

Filter F7 (ePM1 0.3-1.0 μm)

Filter class: F7, tested according to ISO 16890

Fire protection: DIN 53438-3 (F1)

Maximum relative humidity: 100%

Temperature resistance: max. 80°C

Filter materials: Glass-fibre paper

Frame: cardboard

VFWZH, VFWER415 pre-filter

To extend the life of the M5 or F7 class main filters used in the Zephyr and Euros air handling units, it is possible to install an additional pre-filter. The task of the pre-filter is to stop dust and particles of large size. This ensures that only small particles reach the main filter and do not cause it to wear out quickly. The pre-filters have a cassette design, making them easy to remove for cleaning or replacement.

The VFWZH pre-filter has a replaceable filter element made of G2 class nonwoven fabric. The filter element is mounted to the steel frame by means of a clamping element.

In the case of the VFWER415 pre-filter, the filter material is nylon mesh. The material used allows for repeated cleaning, so there is no need to replace it.





TECHNICAL DATA

Filter model	VFWZH	VFWER415
External dimensions	188 x 398 x 5	309 x 369 x 23
Filter element dimensions	183 x 393	308 x 368
Filter element	Nonvowen fabric	Nylon mesh
Filtration class	G2 (acc. to EN 779:	2002)classified

FILTER COMPATIBILITY

Filter model	Intended use	
VEWZH	ZEPHYR 405	
VEVVZN	ZEPHYR 605	
VFWER415	EUROS 415	

VGRZH, VGER415 preheat coil

The preheat coil with the control module is an additional element of the air handling unit. When the outside temperature drops below 0°C, the heat coil heats up the supplied air preventing the exchanger from freezing and malfunctioning. The heat coil is switched on by the controller at a safe moment based on readings from sensors inside the unit, while the control module determines the optimum operating time of the heat coil and thus reduces energy consumption. This solution allows for rapid heating and the ability to maintain a constant temperature even when the air flow is highly variable. A characteristic feature is the self-regulation function and extremely long service life of the heat coil.





TECHNICAL DATA

	VGRZH	VGER415
Operating voltage	230 V AC	230 V AC
Rated power	2,000 W	2,000 W
Maximum current	11.8 A	11.8 A
Electrical strength	1,800 VAC/10 mA/s	1,800 VAC/10 mA/s
Compliance with	EN 60335-1	EN 60335-1

HEAT COIL COMPATIBILITY

Heat coil model	Intended use
VGRZH	ZEPHYR 405
	ZEPHYR 605
VGER415	EUROS 415

VLAN Internet module

VLAN is an integrated network communication system that uses the C14 communication protocol and a special Internet module. The module allows monitoring and remote control of the air handling unit's settings.

VLAN module (iNEXT) enables:

- remote communication with the air handling unit via a web browser, and in the case of the Euros unit also via a mobile application (for smartphones)
- reading of current control panel parameters (e.g.: reading from temperature sensors)
- · capacity control of the air handling unit (speed change, ventilation
- · programming weekly operating schedule
- remote access to all user settings
- remote access to service settings for the installer
- · bypass flap control

To ensure communication with the Internet, it is necessary to connect the module to an access device with an Ethernet connection

- such as a router or 3G/4G mobile network modem.

Thanks to this connection the user can operate the air handling unit online from any place. To remotely operate the air handling unit via the VLAN module, a device with Internet access and web browser support (desktop computer, laptop, tablet, TV, smartphone) is required.



VACS-1 air quality sensor

The VACS-1 air quality sensor is used to measure carbon dioxide content and the amount of PM2.5 and PM10 particles. Thanks to the application of a sensor, the air handling unit, on the basis of the readout data, regulates the flow of the exhaust and supply air stream to the rooms, maintaining the desired comfort in them.

PM2.5 particles are in the group of the most harmful particles to health. These are atmospheric aerosols which a diameter is less than 2.5 micrometres. Such fine dust can enter the alveoli, blood vessels and eventually the bloodstream. It is therefore harmful to both the respiratory and cardiovascular systems. People with lung and heart conditions, the elderly and children are considered more susceptible to the harmful effects of particulate matter. People who exercise regularly are also exposed to the consequences of these particulates.

PM10 is, in turn, a particulate matter that primarily affects the respiratory system. The particles it contains are less than 10 microns in diameter. They are responsible for coughing fits, wheezing, deterioration in the condition of people with asthma or acute, violent bronchitis. Studies indicate that PM10 particles indirectly increase the risk of heart attack and stroke.

The unit's compact design allows it to be mounted anywhere not obvious to the eye. The sensor is mounted in the room where the measurement is to take place. It can be used in rooms without excessive vapour condensation and in the permissible operating temperature range from 0°C to 55°C.



VSHC CO₂ concentration and humidity sensor

The sensor is designed to measure the concentration of carbon dioxide and humidity in rooms. It interoperates with NANO Color room panels (ZEPHYR and EUROS air handling units). When the set value of carbon dioxide concentration and humidity is exceeded, the capacity of the air handling unit is automatically increased.

VSHC is equipped with automatic calibration algorithms. For the indications to be correct it is necessary to ventilate the room in which the sensor is located at least once a month to correct the reference point. After connecting the power supply, VSHC gives a value of 500 ppm of $\rm CO_2$. The first measured value appears after approx. three minutes. Due to the automatic sensor calibration, the sensor gives correct measurements only after 30 minutes from the power supply connection. To ensure accurate measurements, VSHC should run continuously. The unit can operate at temperatures between $0^{\circ}\text{C-}55^{\circ}\text{C}$ in conditions where no vapour condensation occur.



Humidity measurement: U-100% (Note: Humidity measurement is only possible at temperatures between 0°C-55°C Humidity reading accuracy ±3%

Carbon dioxide measurement:	
Carbon dioxide concentration measurement range	400-2000 ppm (Note: carbon dioxide concentration measurement is possible in the temperature range of 0°C-50°C)
Carbon dioxide reading accuracy	$\pm 3\% + \pm 50$ ppm (Note: the CO ₂ sensor is equipped with an automatic calibration algorithm.)

VSHW humidity sensor

The sensor is designed to measure the humidity in rooms. It interoperates with NANO Color room panels (ZEPHYR and EUROS air handling units). When the set humidity value is exceeded, the air handling unit's capacity is automatically increased. The device can operate in the temperature range of $0^{\circ}\text{C-}55^{\circ}\text{C}$

Humidity measurement:		
Humidity measurement range:	,	neasurement is only eratures between 0°C-55°C
Humidity reading accuracy	Digital	±3%
	Analogue (output	AO) ±3% + ±0.1 V



VCB160-8, VCB200-8 distribution box









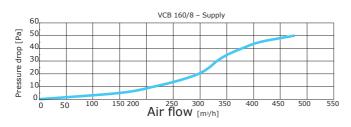
The AWENTA PRO VCB distribution box is used for the distribution of supplied air or collection of used air from rooms connected to the heat recovery system and it is directly connected to the air handling unit.

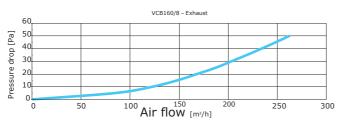
AWENTA PRO distribution boxes are made of modified polypropylene with the Nano-Silver bacteriostatic additive. The robust structure is equipped with a system of gaskets guaranteeing tightness and failure-free operation for many years. The use of a bacteriostatic additive made it possible to obtain bactericidal activity at a very high level.

The VCB distribution boxes are available in different connection options allowing for the connection of up to 16 Ø75 mm ventilation ducts. All VCB boxes are supplied with mounting gaskets for a tight connection between the female connector and the ventilation duct. An integral part of each box is its mounting system, for which special adjustable mounting brackets are used.

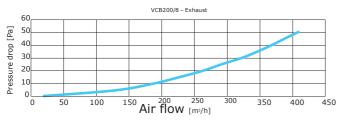


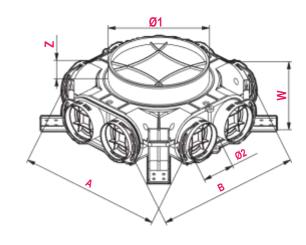
FLOW CHARACTERISTCS











	Ø1	Ø2	Α	В	W	Z
VCB160-8	160	75	347	349	104	38
VCB200-8	200	75	347	349	104	38

VCB 200/12

VCB160-12, VCB200-12 distribution box









The Awenta PRO VCB160-12 and VCB200-12 distribution boxes enable the connection of up to 12 \emptyset 75 mm ventilation ducts. Ducts not in use can be closed with the supplied end caps.

The box is available in two configurations of connection to the air handling unit: Ø160 mm and Ø200 mm

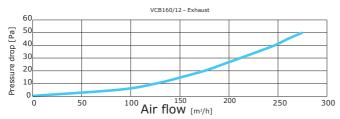
The AWENTA PRO distribution boxes are equipped with a patented fixing system that enables precise adjustment of the distance between the box and the mounting planes and makes it easy to remove the box if necessary. Independently adjustable brackets allow the horizontal installation of the unit, enabling it to be tilted as well.

VCB series boxes are designed for installation in a heated area of the building; otherwise, they must be insulated with a layer of mineral wool (min. 15 cm). It can be permanently embedded into the screed or ceiling, or installed under plasterboards.



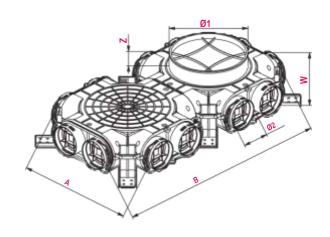
FLOW CHARACTERISTCS











	Ø1	Ø2	Α	В	W	Z
VCB160-12	160	75	347	639	104	38
VCB200-12	200	75	347	639	104	38

VCB200-16 distribution box







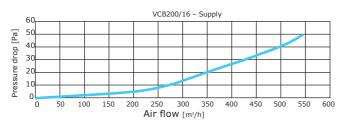


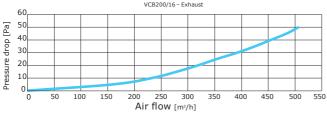
The Awenta PRO VCB200-16 distribution box enables the connection of up to 16 \varnothing 75 mm ventilation ducts. Ducts not in use can be closed with the supplied end caps. The box is available with a connector to the air handling unit with a diameter of \varnothing 200 mm.

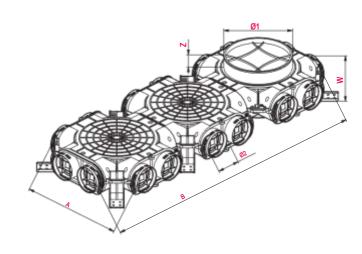
AWENTA PRO boxes are a well-thought-out design ensuring their use for many years. Thanks to their design and the use of high-quality plastics and bactericidal additives, they meet the expectations of the most demanding users. The range of available distribution boxes has been carefully planned to allow for their use in most typical mechanical ventilation systems.



FLOW CHARACTERISTCS







	Ø1	Ø2	Α	В	W	Z	
VCB200-16	200	75	347	927	104	38	

VCB160/200-8 straightthrough distribution box









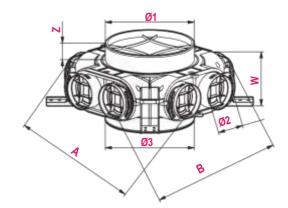
The Awenta PRO VCB straight-through distribution box is designed to distribute the air stream between two floors. Straight-through ducts, Ø160 or Ø200 mm, are used for air flow to the next floor of the building, while Ø75 mm ducts enable connection of up to 16 ducts for ventilation of rooms on the lower floor. The air flow between floors is adjusted by means of air valves.

In addition, the user can install a damper upstream of the inlet to the distribution box on the upper floor. Ducts not in use can be closed with the supplied end caps. The AWENTA PRO distribution boxes are equipped with a patented fixing system that enables precise adjustment of the distance between the box and the mounting planes and makes it easy to remove the box if necessary. Independently adjustable brackets allow the horizontal installation of the unit, enabling it to be tilted as well.

VCB series boxes are designed for installation in a heated area of the building; otherwise, they must be insulated with a layer of mineral wool (min. 15 cm). It can be permanently embedded into the screed or ceiling, or installed under plasterboards.







	Ø1	Ø2	Ø3	Α	В	W	Z
VCB160/200-8	160	75	200	347	349	104	38

VCB160/200-12 straight-through distribution box









CLASS

POLYPROPYLENE BACTERICIDAL

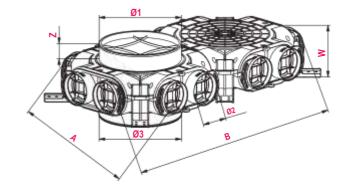
The Awenta PRO VCB straight-through distribution box is designed to distribute the air stream between two floors. Straight-through ducts, Ø160 or Ø200 mm, are used for air flow to the next floor of the building, while Ø75 mm ducts enable connection of up to 16 ducts for ventilation of rooms on the lower floor. The air flow between floors is adjusted by means of air valves.

In addition, the user can install a damper upstream of the inlet to the distribution box on the upper floor. Ducts not in use can be closed with the supplied end caps. The AWENTA PRO distribution boxes are equipped with a patented fixing system that enables precise adjustment of the distance between the box and the mounting planes and makes it easy to remove the box if necessary. Independently adjustable brackets allow the horizontal installation of the unit, enabling it to be tilted as well.

VCB series boxes are designed for installation in a heated area of the building; otherwise, they must be insulated with a layer of mineral wool (min. 15 cm). It can be permanently embedded into the screed or ceiling, or installed under plasterboards.







	Ø1	Ø2	Ø3	Α	В	W	Z
VCB160/200-12	160	75	200	347	639	104	38

VCB160/200-16 straight-through distribution box









The Awenta PRO VCB straight-through distribution box is designed to distribute the air stream between two floors. Straight-through ducts, Ø160 or Ø200 mm, are used for air flow to the next floor of the building, while Ø75 mm ducts enable connection of up to 16 ducts for ventilation of rooms on the lower floor. The air flow between floors is adjusted by means of air valves.

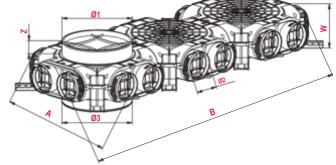
In addition, the user can install a damper upstream of the inlet to the distribution box on the upper floor. Ducts not in use can be closed with the supplied end caps. The AWENTA PRO distribution boxes are equipped with a patented fixing system that enables precise adjustment of the distance between the box and the mounting planes and makes it easy to remove the box if necessary. Independently adjustable brackets allow the horizontal installation of the unit, enabling it to be tilted as well.

VCB series boxes are designed for installation in a heated area of the building; otherwise, they must be insulated with a layer of mineral wool (min. 15 cm). It can be permanently embedded into the screed or ceiling, or installed under plasterboards.





	Ø1	Ø2	Ø3	Α	В	W	Z
VCB160/200-16	160	75	200	347	927	104	38



VPB125-2 plenum box







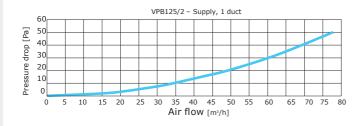



The AWENTA PRO VPB 125-2 plenum box is used to connect two flexible ducts to the distribution boxes. Thanks to the possibility of supplying two ducts, it is recommended for mounting air valves in rooms requiring balanced ventilation intended for daytime stays or bedrooms.

The AWENTA PRO plenum boxes are made of durable HDPE polyethylene with a bacteriostatic Nano-Silver additive. The robust structure guarantees failure-free operation for many years and thanks to the use of a bacteriostatic additive the product has obtained a very high level of bactericidal activity. The design of the plenum box allows it to be mounted on different surfaces and in different planes. The Ø75 mm female connectors are equipped with a gasket and special protection of the connected ducts, which ensures the tightness of the entire system in the high D class. Mounting of the box is facilitated by brackets allowing for the installation height adjustment that adapts to the place of installation. They guarantee the quick and easy installation of the plenum boxes in the system. The box allows for connecting a maximum of two Ø75 mm ventilation ducts to a supply or exhaust air valve. It is possible to install them on floor / wall / ceiling: made of concrete or plasterboard.

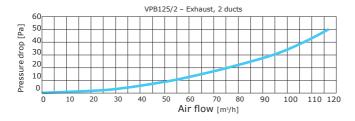


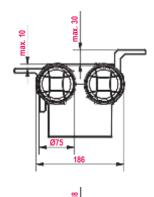
FLOW CHARACTERISTCS

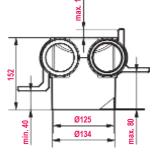


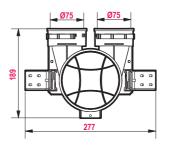












VPB125-3 plenum box









The AWENTA PRO VPB 125-3 plenum box is used to connect three flexible air ducts to the distribution boxes. Thanks to the possibility of supplying up to three ducts, it is recommended for mounting air valves in rooms requiring intensive ventilation, e.g. kitchen, bathroom or toilet. The high air flow efficiency of the VPB 125-3 box makes it possible to achieve increased ventilation parameters without having to drill additional holes in the ceiling.

The AWENTA PRO plenum boxes are made of durable HDPE polyethylene with a bacteriostatic Nano-Silver additive. The robust structure guarantees failure-free operation for many years and thanks to the use of a bacteriostatic additive the product has obtained a very high level of bactericidal activity.

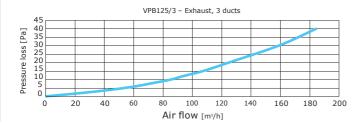
The design of the plenum box allows it to be mounted on different surfaces and in different planes. The Ø75 mm female connectors are equipped with a gasket and special protection of the connected ducts, which ensures the tightness of the entire system in the high D class. Mounting of the box is facilitated by brackets allowing for the installation height adjustment that adapts to the place of installation. They guarantee the quick and easy installation of the plenum boxes in the system.

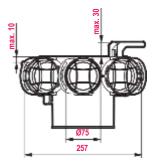
It is possible to install them on floor / wall / ceiling: made of concrete or plasterboard.

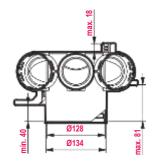


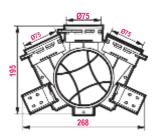
FLOW CHARACTERISTCS











VPC125-2 ceiling plenum box – horizontal









The AWENTA PRO VPC ceiling plenum box (horizontal) is an ultralightweight solution for use between a suspended ceiling, a ceiling or wall, and in other confined space locations. Mounting of the box to the surface can be additionally reinforced with a typical KP75-28 bracket (DIM. 75X150) from Awenta's product portfolio. The box allows for connecting a maximum of two Ø75 mm ventilation ducts to a supply or exhaust air valve.

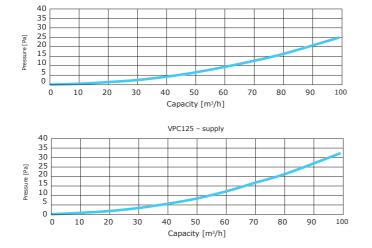
AWENTA PRO plenum boxes are made of durable ABS material. The robust structure guarantees failure-free operation for many years and thanks to the use of a bacteriostatic additive the product has obtained a very high level of bactericidal activity. The design of the plenum box allows it to be mounted on different surfaces and in different planes.

The Ø75 mm female connectors are equipped with a gasket and special protection of the connected ducts, which ensures the tightness of the entire system in the high D class.

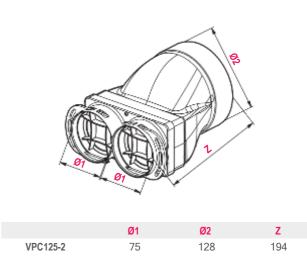
It is possible to install them on floor / wall / ceiling: made of concrete or plasterboard.



FLOW CHARACTERISTCS



VPC125 - exhaust



VPE125-2 ceiling plenum box – vertical









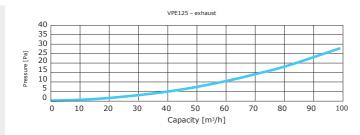
The AWENTA PRO VPE ceiling plenum box (vertical) is an ultralightweight solution for use between a suspended ceiling, a ceiling or wall, and in other confined space locations. Mounting of the box to the surface can be additionally reinforced with a typical KP75-28 bracket (DIM. 75X150) from Awenta's product portfolio. The box allows for connecting a maximum of two Ø75 mm ventilation ducts to a supply or exhaust air valve.

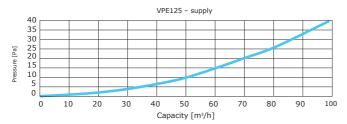
AWENTA PRO plenum boxes are made of durable ABS material. The robust structure guarantees failure-free operation for many years and thanks to the use of bacteriostatic additive the product has obtained 99.99% bactericidal activity. The design of the plenum box allows it to be mounted on different surfaces and in different planes.

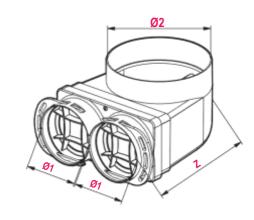
The Ø75 mm female connectors are equipped with a gasket and special protection of the connected ducts, which ensures the tightness of the entire system in the high D class.

It is possible to install them on floor / wall / ceiling: made of concrete or plasterboard.

FLOW CHARACTERISTCS







	Ø1	Ø2	Z
VPE125-2	75	128	202







VAN supply air valves

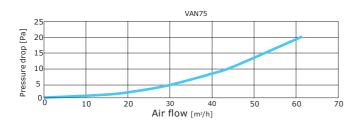
Supply air valves are components that constitute the finishing elements of ventilation ducts. Thanks to these fresh air is supplied to the rooms by the mechanical ventilation system. The efficient functioning of the air valves is a guarantee of the efficiency of the entire mechanical ventilation system.

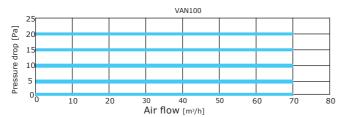
The AWENTA PRO air valves, with a modern design, are made of high-quality polystyrene plastic, which guarantees their long service life.

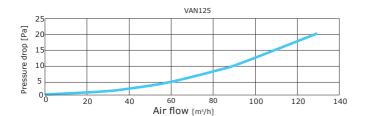
The VAN series air valves are designed for installation on the ceiling, wall or directly in the duct with a special mounting flange. Each air valve has smooth adjustment which makes it possible to precisely adjust the air flow. The specially designed shape of the air valve structure guarantees a low level of noise emitted during the air flow. A two-piece design makes the installation easy. The VAN75 air valve flange allows for direct connection of $\varnothing 75$ mm duct.

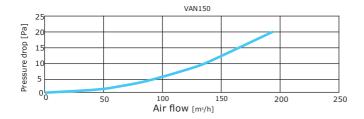


FLOW CHARACTERISTCS



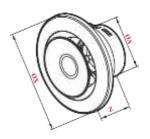




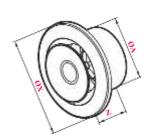




DIMENSIONS







VAN100 / VAN125 / VAN150

	ØA	ØX	Z
VAN75	75	155	65
VAN100	100	155	60
VAN125	125	185	60
VAN150	150	214	73





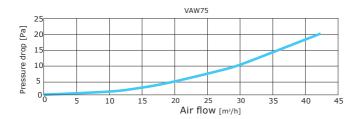
VAW exhaust air valves

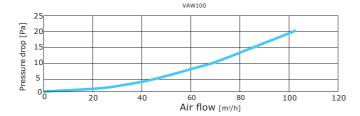
Exhaust air valves are components that constitute the finishing elements of ventilation ducts. Thanks to the mechanical ventilation system, the used air is collected and removed from the rooms where the exhaust air valve is installed. These are known as dirty rooms.

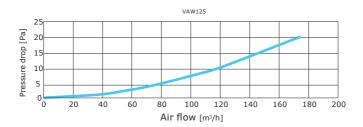
The AWENTA PRO air valves, with a modern design, are made of high-quality polystyrene plastic, which guarantees their long service life.

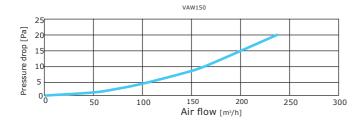
The standard place of installation of the VAW series air valves is a ceiling. The VAW75 model is additionally equipped with an adapter, which enables direct connection to the Ø75 mm duct to the diffuser without the necessity of using a plenum box. This is an ideal solution for areas where the need for air exchange is low. The VAW75 air valve flange allows for direct connection of $\varnothing 75$ mm duct.

FLOW CHARACTERISTCS

















VAW75

VAW100 / VAW125 / VAW150

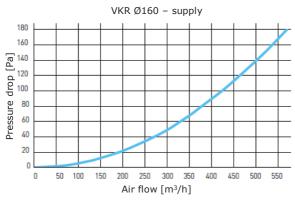
	ØA	ØX	Z
VAW75	75	155	65
VAW100	100	155	60
VAW125	125	185	60
VAW150	150	214	73

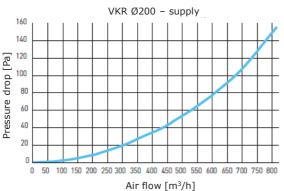


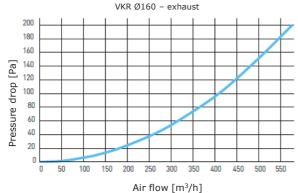


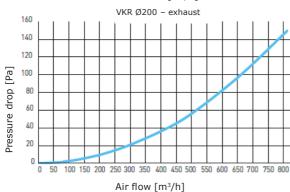
VKR aluminium exhaust/intake vent

The grille is installed at the ends of the ventilation ducts. It can be used as an intake or exhaust vent. The vent is made of aluminium and designed for indoor and outdoor installation. The stainless steel mesh used prevents small rodents from entering the room. With just two mounting holes, its installation is quick and easy.



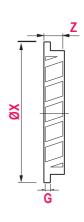












	ØX	Z	G
VKR160	185	18	3.2
VKR200	225	20	3.4

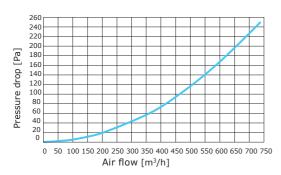
VOK stainless steel intake/exhaust vent

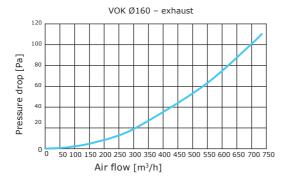


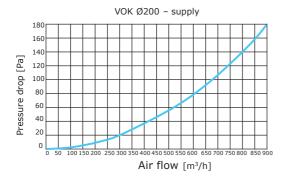


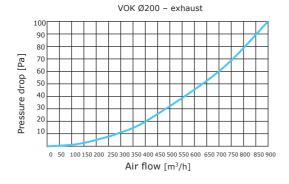
The stainless steel element can be used as an intake or exhaust vent. Stainless steel mesh prevents small rodents and larger insects from entering the system. The drip limits the penetration of precipitation into the ventilation system and, when the element is used as an exhaust vent, it limits the possible outflow of condensate along the façade. The extended connector facilitates its installation in the masonry, while the wide flange enhances the aesthetic of the appearance on the façade. Its installation is easy and quick.

VOK Ø160 - supply

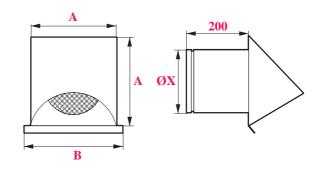












	ØX	Α	В
VOK160	160	190	235
VOK200	200	230	230







VFG75 / VFB75 ventilation duct

The VFG75/VFB75 ducts are used to transport air in mechanical ventilation systems. They are characterised by very high flexibility, which allows for free shaping of their course, bending and adjustment to the installation conditions, without the need of using additional connectors and fittings. The duct design provides a mechanical compressive strength of more than 450 N, which allows them to be poured over with structural concrete. The double-walled duct design with partially closed air voids suppresses the noise caused by air flowing inside the duct and provides thermal insulation. The VFG75 ducts have an antibacterial internal coating containing silver in the amount of 150 ppm in the polymer matrix so it does not migrate, ionise or elute. The use of silver ensures a long-lasting bactericidal effect regardless of the air temperature and humidity and prevents bacteria from developing defence mechanisms.

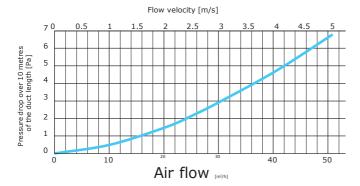
The inner layer also has an antistatic effect, which reduces the settling and accumulation of dust in the ducts. A smooth inner surface allows for high air flows with low-pressure losses contributing to the low energy intensity of the entire system. It also makes it easier to clean the ducts if needed.

The ergonomically shaped VNK 75 cutter with a replaceable blade is used for cutting ducts.



duct characteristics	VFG75 VFB75				
compression strength	(PN-EN 6138	6-241):450 N			
impact resistance	(PN-EN 61386-2	241): Normal (N)			
bending strength	flex	ible			
flammability	yes				
antibacterial effect after 24h	61-92% 45-76%				
outer layer - material	material modified polyethylene (mod-HDPE)				
outer layer - colour	green	blue			
inner layer - material	modified polyethylene (mod-LDPE), antistatic, antibacterial layer - silver 150 ppm	modified polyethylene (mod-LDPE), antistatic, antibacterial layer - silver 30- 50 ppm			
inner layer - colour	transparent				
unit packaging	50 lm				

FLOW CHARACTERISTCS



Nominal dimension DN (mm)	Inner diameter (mm)	(mm)	Minimum bending radius (above 10°C) (m)	Lengths of sections (m)	
75	61	76.2	0.17	50	

Flow velocity	2 [m/s]	2.5 [m/s]	3 [m/s]
Air flow [m ³ /h] - 1 duct	20.4	25.5	30.5
Air flow [m ³ /h] - 2 ducts	40.7	50.9	61.1
Air flow [m³/h] - 3 ducts	61.1	76.4	91.6

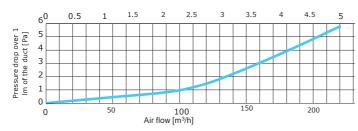
Duct length	F	ressure drop [Pa]
1 lm	1.5	2.2	3.0
2 lm	3.0	3.5	6.0
4 lm	6.0	8.8	12.0
6 lm	9.0	13.2	18.0
8 lm	12.0	17.6	24.0
10 lm	15.0	22.0	30.0
12 lm	18.0	26.4	36.0
14 lm	21.0	30.8	42.0
16 lm	24.0	35.2	48.0
18 lm	27.0	39.6	54.0
20 lm	30.0	44.0	60.0

Circular duct Ø125 for plenum box

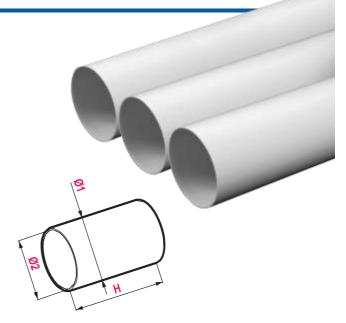
The circular duct allows for extending the connector in the plenum boxes to the required length and install the air valve (supply or exhaust) in the subsidence of the suspended ceiling or the under ceiling.

Available in 50 cm, 100 cm and 150 cm sections, made of PVC.

Flow velocity [m/s]



E1 1 2	05.43	055 (1	0.5 / 3
Flow velocity	2 [m/s]	2.5 [m/s]	3 [m/s]
Duct length	Pressure drop [Pa]		
1 lm	8.0	1.2	2.0
2 lm	1.6	3.5	4.0
4 lm	3.2	4.8	8.0
6 lm	4.8	7.2	12.0
8 lm	6.4	9.6	16.0
10 lm	8.0	12.0	20.0
12 lm	9.6	14.4	24.0
14 lm	11.2	16.8	28.0
16 lm	12.8	19.2	32.0
18 lm	14.4	21.6	36.0
20 lm	16.0	24.0	40.0



PART INDEX	Ø	Ø1	Ø2	Н
KO125-05	Ø125	128	125	500
KO125-10	Ø125	128	125	1000
KO125-15	Ø125	128	125	1500

Flexible duct with thermal insulation - KEI160, KEI200

Insulated ventilation ducts with temperature resistance up to 140°C. They are designed for ventilation, air conditioning and heat recovery systems. Adequate stiffness and maintenance of the cross-section are ensured by an internal duct frame made of spiral wound steel wire with increased strength. They are excellent at dampening noise, eliminating vibration, and reduce the need for fittings.

Material: Aluminium

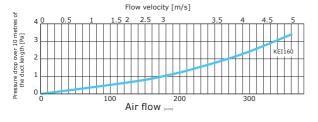
Operating temperature range: -30 $^{\circ}$ C / +140 $^{\circ}$ C

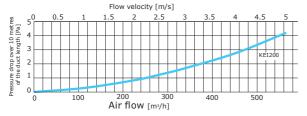
Air velocity: max. 30 m/s

Operating pressure: max. 5000 Pa Flammability class: fire-retardant

Insulation: wool with a thickness of 25 mm and density of 12 kg/m³

Outer cladding: Aluminium







KEI160	KE1200					
Flow velocity	2 [m/s]	2.5 [m/s]	3 [m/s]	2 [m/s]	2.5 [m/s]	3 [m/s]
Duct length	Pressure drop [Pa]			Pressure drop [Pa]		
1 lm	0.8	1.2	1.6	0.8	1.2	1.8
2 lm	1.5	3.5	3.2	1.7	3.5	3.6
4 Im	3.1	4.9	6.5	3.4	5.0	7.1
6 lm	4.6	7.3	9.7	5.0	7.4	10.7
8 Im	6.2	9.8	13.0	6.7	9.9	14.2
10 lm	7.7	12.2	16.2	8.4	12.4	17.8
12 lm	9.2	14.6	19.4	10.1	14.9	21.4
14 lm	10.8	17.1	22.7	11.8	17.4	24.9
16 lm	12.3	19.5	25.9	13.4	19.8	28.5
18 lm	13.9	22.0	29.2	15.1	22.3	32.0
20 lm	15.4	24.4	32.4	16.8	24.8	35.6

VM75 coupling

Couplings made of HDPE material in black are available for joining VFG75 / VFB75 ducts. The couplings provide fast, durable and break-resistant duct connections. The duct connection is tight thanks to the possibility of using the VU75 gaskets.



VZ75-5 end caps

End caps protect ducts from any contamination during transport, storage and the system from possible contamination during installation. They are made of polyethylene PE.



VTM mounting tape, perforated

Perforated tape is used to suspend ventilation ducts of circular, oval and rectangular cross-section. It is ideal for installations requiring smooth height adjustment or when there is no possibility to use clamps. Mounting openings of Ø 4 mm and 8 mm allow for mounting with threaded rods, screws, rivets or bolts.



VU75-5 gaskets

Specially designed gaskets ensure a tight connection between ducts as well as between duct and manifolds and plenum boxes. The gasket is placed on the ducts between the "humps". They are made of polyurethane PUR.



VTA aluminium sealing tape

Aluminium sealing tape is used to protect connections from possible leaks. The tape is flexible so it adheres perfectly to the surface and sets very well even on uneven planes.

The tape is resistant to weather conditions including high temperatures, UV radiation and water.



VTZ reinforced sealing tape

Aluminium tape additionally reinforced with fibres for increased strength. It has the same properties as the VTA tape. It is used to protect connections from possible leaks. The tape is resistant to weather conditions including high temperatures, UV radiation and water.



Tape for the VZO band clamp + clamps for the VZT tape

The metal tape allows you to create band clamps of any diameter. Special packaging makes it easy to measure the desired lengths of tape. It has properly shaped edges to prevent damage to ducts during installation. It can be toned for all types of ventilation ducts. The band clamp is installed using the VZT clamp. The special design of the lock allows it to be closed or opened quickly

VZO - Tape for band clamps

Length: 30 lm.
Width: 9 mm
Thickness: 0.6 mm
Material: Stainless steel
Unit packaging: 30 lm.
Collective packaging: 10 pcs.



Material: Stainless steel (lock), galvanised steel (screw)

Unit packaging: 50 sets Collective packaging: 10 pcs.





Awenta E.W.A. Spółka Jawna 05-300 Mińsk Mazowiecki Stojadla, ul. Warszawska 99 Poland

tel: +48 25 758-52-52 int. 253 +48 25 758-93-92 int. 253

e-mail: export@awenta.pl https://awentapro.pl

